

IF YOU HEAR THE ALARM...

EVACUATE via the nearest safe exit. ASSEMBLE clear of building at the designated ASSEMBLY AREA (as shown on map) STAY CLEAR of arriving fire equipment. DO NOT re-enter building until cleared by fire dept

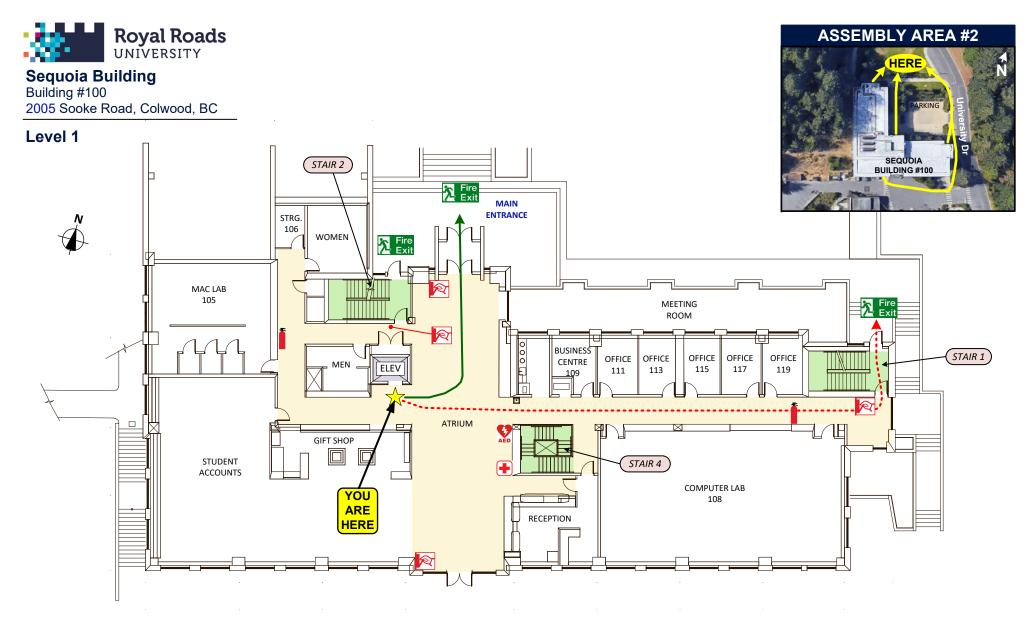
IF YOU DISCOVER A FIRE...

ACTIVATE the nearest fire alarm pull station. EVACUATE via the nearest safe exit. CALL 911 to report fire at: 2005 Sooke Rd (Building # 100) PROCEED to main entrance & report to fire dept.

IF EARTHQUAKE OCCURS...

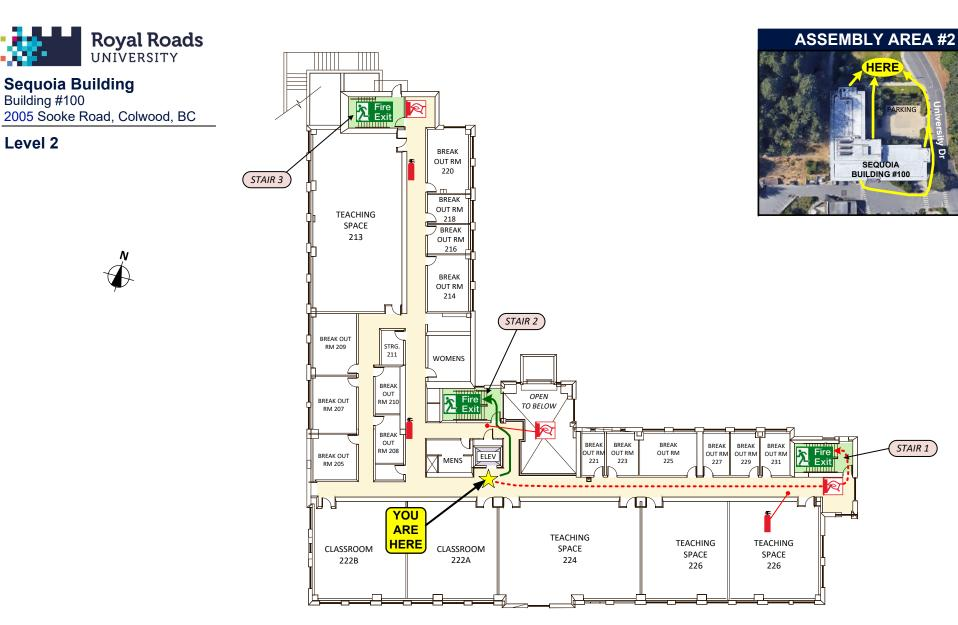
TAKE COVER under nearest table / desk. Hold onto your shelter. SEEK PROTECTION from glass areas. WATCH for falling objects. If indoors, stay inside. DO NOT evacuate until shaking stops.





CREATED: APRIL 2022 PACIFIC COAST FIRE EQUIPMENT 1-888-299-3473

EMERGENCY PROCEDURES			LEGEND		
IF YOU HEAR THE ALARM	IF YOU DISCOVER A FIRE	IF EARTHQUAKE OCCURS	Fire Alarm Pull Station	Primary Exit Route	
EVACUATE via the nearest safe exit. ASSEMBLE clear of building at the designated ASSEMBLY AREA (as shown on map) STAY CLEAR of arriving fire equipment. DO NOT re-enter building until cleared by fire dept.	ACTIVATE the nearest fire alarm pull station. EVACUATE via the nearest safe exit. CALL 911 to report fire at: 2005 Sooke Rd (Building # 100) PROCEED to main entrance & report to fire dept.	TAKE COVER under nearest table / desk. Hold onto your shelter. SEEK PROTECTION from glass areas. WATCH for falling objects. If indoors, stay inside. DO NOT evacuate until shaking stops.	Fire Exit	Secondary Exit Route	



CREATED: APRIL 2022 PACIFIC COAST FIRE EQUIPMENT 1-888-299-3473 www.pacificcoastfire.com

EMERGENCY PROCEDURES				LEGEND		
IF YOU HEAR THE ALARM	IF YOU DISCOVER A FIRE	IF EARTHQUAKE OCCURS		Fire Alarm	Primary Exit Route	
EVACUATE via the nearest safe exit. ASSEMBLE clear of building at the designated ASSEMBLY AREA (as shown on map) STAY CLEAR of arriving fire equipment. DO NOT re-enter building until cleared by fire dept.	ACTIVATE the nearest fire alarm pull station. EVACUATE via the nearest safe exit. CALL 911 to report fire at: 2005 Sooke Rd (Building # 100) PROCEED to main entrance & report to fire dept.	TAKE COVER under nearest table / desk. Hold onto your shelter. SEEK PROTECTION from glass areas. WATCH for falling objects. If indoors, stay inside. DO NOT evacuate until shaking stops.	2		Secondary Exit Route	



Sequoia Building Building #100 2005 Sooke Road, Colwood, BC

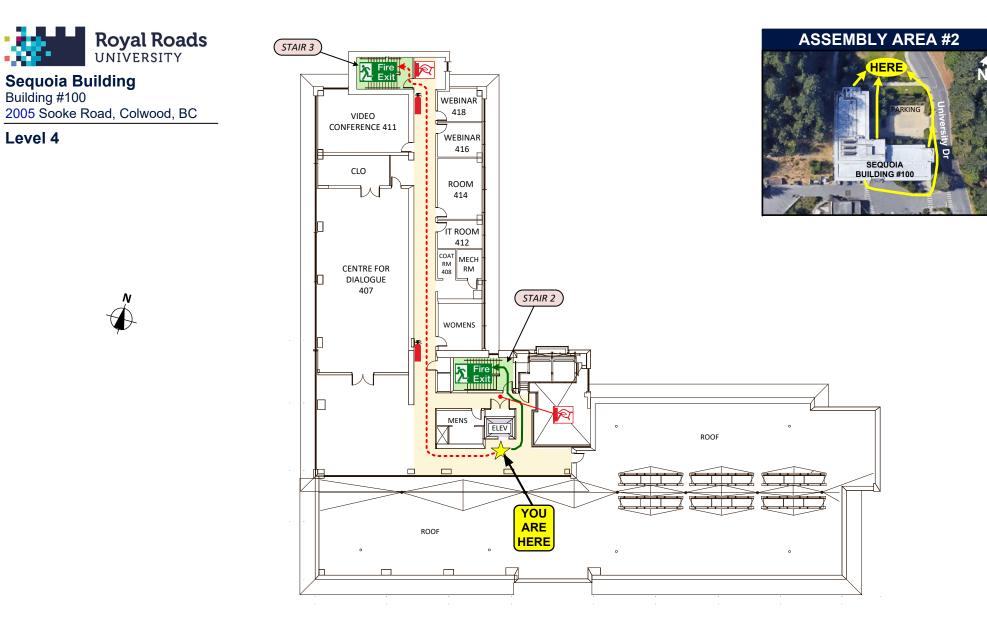
Level 3





CREATED: APRIL 2022 PACIFIC COAST FIRE EQUIPMENT 1-888-299-3473 www.pacificcoastfire.com

EMERGENCY PROCEDURES			LEGEND		
IF YOU HEAR THE ALARM	IF YOU DISCOVER A FIRE	IF EARTHQUAKE OCCURS	R	Fire Alarm Pull Station	Primary Exit Route
EVACUATE via the nearest safe exit. ASSEMBLE clear of building at the designated ASSEMBLY AREA (as shown on map) STAY CLEAR of arriving fire equipment. DO NOT re-enter building until cleared by fire dept.	ACTIVATE the nearest fire alarm pull station. EVACUATE via the nearest safe exit. CALL 911 to report fire at: 2005 Sooke Rd (Building # 100) PROCEED to main entrance & report to fire dept.	TAKE COVER under nearest table / desk. Hold onto your shelter. SEEK PROTECTION from glass areas. WATCH for falling objects. If indoors, stay inside. DO NOT evacuate until shaking stops.	Erx	-	Secondary Exit Route



CREATED: APRIL 2022 PACIFIC COAST FIRE EQUIPMENT 1-888-299-3473

EMERGENCY PROCEDURES			LEGEND		
IF YOU HEAR THE ALARM EVACUATE via the nearest safe exit.	IF YOU DISCOVER A FIRE ACTIVATE the nearest fire alarm pull station. EVACUATE via the nearest safe exit.	IF EARTHQUAKE OCCURS TAKE COVER under nearest table / desk.			Primary Exit Route
ASSEMBLE clear of building at the designated ASSEMBLY AREA (as shown on map) STAY CLEAR of arriving fire equipment. DO NOT re-enter building until cleared by fire dept.	CALL 911 to report fire at: 2005 Sooke Rd (Building # 100)	Hold onto your shelter. SEEK PROTECTION from glass areas. WATCH for falling objects. If indoors, stay inside.	Ex Fir	Fire Exit Fire Extinguisher	Secondary Exit Route
		DO NOT evacuate until shaking stops.		Extinguisher	